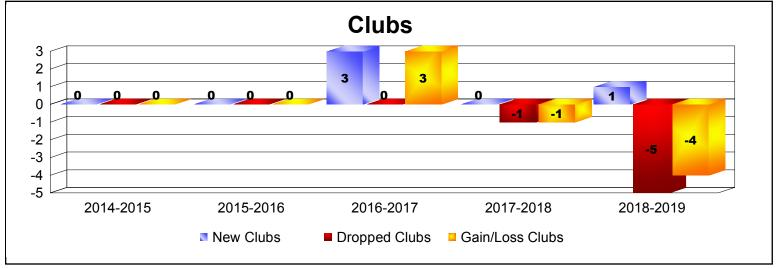
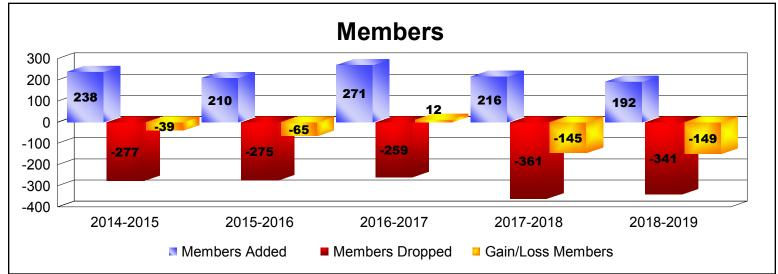
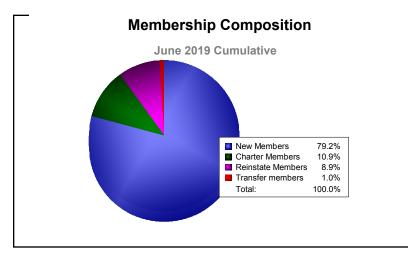
District 43 Y

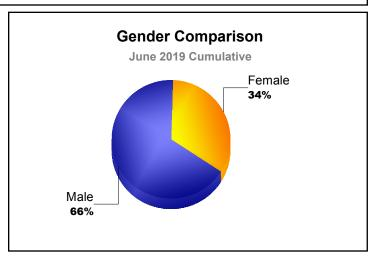
As of June 2019 Cumulative

Year	New Clubs	Dropped Clubs	Gain/ Loss Clubs	New Members	Charter Members	Reinstate Members	Transfer Members	Total Member Added	Total Members Dropped	Gain/ Loss Members
2014-2015	0	0	0	227	0	6	5	238	-277	-39
2015-2016	0	0	0	188	0	14	8	210	-275	-65
2016-2017	3	0	3	175	78	8	10	271	-259	12
2017-2018	0	-1	-1	179	0	29	8	216	-361	-145
2018-2019	1	-5	-4	152	21	17	2	192	-341	-149
Average	1	-1	0	184	20	15	7	225	-303	-77









MBR0065 Page 1 of 1 10/3/2019 3:12:16PM